1



RESEARCH ARTICLE

A Comparative Assessment of Regularized Regression Techniques for Modeling the Mechanical Properties of Rubberized Concrete

Bilal Yasin¹, Faroq Maraqa², Eid Al-Sahawneh², Jamal Al Adwan² and Yazan Alzubi^{2,*}

¹Department of Civil Engineering, Faculty of Engineering, Al Albayt University, Mafraq, 25113, Jordan ²Department of Civil Engineering, Faculty of Engineering Technology Al-Balqa Applied University, Amman, 11134, Jordan

Abstract:

Background:

Over the last few decades, many researchers have investigated the properties and behavior of concrete mixtures incorporating rubber-based solid wastes as a partial substitution of natural aggregates. Within this context, they have conducted experimental studies and developed numerical models that simulate the nature of rubberized concrete. Some of these mathematical simulations were intended to provide a rapid mixture of proportioning approaches and property estimation methods. Currently, it is believed that regression analysis provides an effective tool to simply construct a mathematical expression that models a set of data. For that reason, multiple linear regression was extensively utilized in predicting rubberized concrete properties in the literature. However, the performances of regularized regression analysis approaches were not evaluated even though they provide better alternatives to traditional regression methods in terms of controlling the overfitting issue.

Objective:

This study aims to assess the performance of Ridge, Lasso, and elastic net regression models in estimating the compressive and tensile strengths, and modulus of elasticity of rubberized concrete. Additionally, it intends to benchmark their capabilities against the traditional multiple linear regression method.

Methods:

Multiple linear regression, Ridge regression, Lasso regression, ElasticNet regression, Bayesian ridge regression, Stochastic gradient descent, Huber regression, and Quantile regression methods were used in the study.

Result:

In general, the research findings illustrated the superior performance of regression assessment in modeling the mechanical properties of rubberized concrete.

Conclusion:

Indeed rubberized concrete mechanical properties can be better modeled using regularized regression techniques, such as ElasticNet-based SGD compared to traditional methods, such as MLR.

Keywords: Rubberized concrete, Mechanical properties, Regression analysis, Regularization methods, ElasticNet, MLR.

Article History	Received: March 24, 2022	Revised: May 20, 2022	Accepted: June 3, 2022
			1 /

1. INTRODUCTION

Rubber recycling is sometimes referred to as tire recycling because it is mainly used in the tire industry, which generates a tremendous amount of rubber waste [1]. As it is well-known that the decomposition of polymers takes a long time and has significant environmental repercussions, thus governments worldwide have a big challenge in dealing with nonbiodegradable waste. The past several decades have seen many studies employing recycled particles in cementitious mixtures to partially replace natural aggregates [2, 3]. Today, the disposal of old rubber tires is considered a major environmental problem [4 - 6]. The most critical risks related to this process include uncontrolled fires, and other

^{*} Address correspondence to this author at the Department of Civil Engineering, Faculty of Engineering Technology Al-Balqa Applied University, Amman, 11134, Jordan; E-mail: yazan.alzubi@bau.edu.jo

environmental threats and some health issues [7]. In practice, about one billion tires reach the end of their useful life each year, according to the World Business Council for Sustainable Development [8]. The production of rubber tires and rubber goods was 4.89 million tons and 2.68 million tons, respectively, in 2015. It increased by 2% in the rubber products industry and 1% in the manufacture of vehicle tires in 2017 [9]. Over the past several years, there has not been a clear trend in rubber output, but the massive amount of rubber waste makes its disposal an abstruse problem for communities today. As a result, crumb rubber from waste tires is becoming more popular as an alternative building material [3].

Several studies have been undertaken to investigate the possibility of using recycled rubber as partial substituting aggregate in concrete mixtures to obtain what is known as "rubber concrete" [10 - 12]. Regardless of its environmental importance, another advantage of rubber concrete over standard one is its ability to effectively mitigate shaking intensities that, when used in structural parts, may have a positive influence on vibration performance [13 - 15]. Besides, it has been shown that replacing natural aggregates with waste rubber will significantly minimize the compressive strength and modulus of elasticity [16 - 22]. The primary cause of these declines is the substitution of a stronger aggregate with a weaker one [13] and the deterioration of the bond between cement paste and aggregate [23, 24].

In reality, statistics are utilized in the civil engineering field to describe and infer data by developing a measure of influence to indicate connections (correlations) or model relationships (regressions) in the dataset. Multiple studies have been focused on developing numerical models to simulate the behavior of rubberized concrete (RBC). For instance, Topcu and Sarıdemir [25] utilized artificial neural networks to predict the density and workability of RBC. Bachir et al. [26] used the same method to estimate RBC's compressive strength. In contrast, Jalal et al. [27, 28] highlighted the capabilities of multivariable linear and nonlinear regression, adaptive neurofuzzy inference system, support vector machine, and genetic programming to model the compressive strength of RBC. Cheng and Cao [29] applied similar methods to estimate RBC's splitting tensile strength. Habib and Yildirim [24] adopted multivariable linear regression to predict the dynamic properties of RBC. Hence, multivariable regression analysis addresses several independent variables whose values are known to estimate a single outcome variable because of its simplicity [30]. In contrast, a neural network is more accurate yet complex and hardly applied by practicing engineers on a daily basis for estimating RBC characteristics [24].

There are many versions of regression analysis in the literature, including the improved variants of the multivariable linear regression. The importance of these modified methods comes from their ability to penalize the developed model for enhancing its performance. Additionally, they can overcome specific overfitting issues, including the interaction among the input variables, which forces the analysis of variance to eliminate correlated parameters (the case of RBC mixtures where the rubber content is related to coarse and fine aggregates). Consequently, the regularized regression analysis techniques are a better fit for the case of estimating the mechanical properties of RBC. However, the capability of these methods and their performances in predicting RBC properties have not been investigated before. Moreover, most previous studies have focused on predicting the compressive strength of RBC and rarely investigated other properties. As a result, this study evaluates the performance of various regression analysis techniques with regularization capabilities to predict compressive strength, splitting tensile strength, and modulus of elasticity. Besides, the findings will all be benchmarked against the MLR method as it is one of the most adopted methods in the literature.

2. MATERIALS AND METHODS

Concrete is a fine (sand) and coarse (either naturally occurring or crushed rock) aggregate mixed with cement paste. On the other hand, worn tires are deemed a severe global ecological and environmental issue. Recent years have seen an increase in interest among researchers in the recycling of scrap tires and the reuse of rubber derived from crushed tires. Many methods for recycling discarded tires were suggested as part of waste management efforts, for instance, incorporating rubber into concrete as an aggregate substitute in the building industry [31]. From an environmental standpoint, using rubber obtained from old tires in concrete mixes has become the preferred solution to reduce the number of rubbish tires and deliver a source of eco-friendly concrete [32, 33]. From a technical perspective, adding recycled-tire rubber particles into cementitious mixtures will enhance concrete's dynamic and durability characteristics [34, 35]. Regression analysis is a statistical approach to predicting associations between a dependent variable and multiple independent ones. In the light of the previous background, Fig. (1) indicates the general methodology adopted in this research for evaluating concrete's mechanical and durability properties with waste rubber based on regularized regression analysis methods.

2.1. Dataset Acquisition

This research aims to quantify rubberized concrete's elastic modulus and compressive and splitting tensile strengths. The dataset was assembled in an experimental database from a previous study to construct numerical models of rubberized concrete properties across a wide range of rubber constitutions [21]. The descriptive statistics of the dataset's characteristics are summarized and organized in Fig. (2). The contents of rubber particles are directly related to the amount of coarse and fine aggregates (Fig. 3), which would raise several issues during the development of a multiple linear regression model.

Comparative Assessment of Regularized Regression Techniques

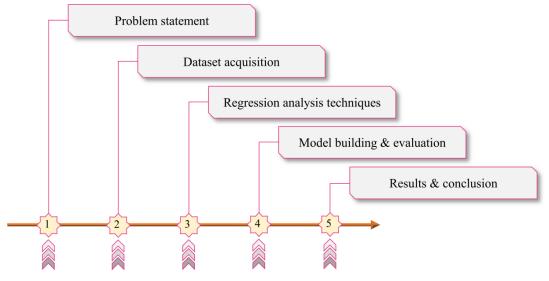
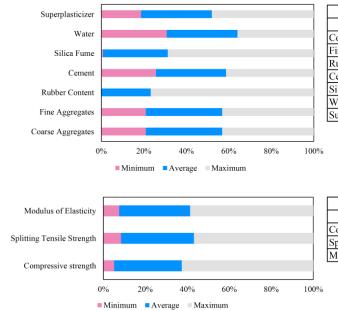


Fig. (1). General research methodology flowchart.



	Input variables		
	Minimum	Average	Maximum
Coarse Aggregates	522.6	898.7	1076.4
Fine Aggregates	338.4	581.9	697
Rubber Content	0	95.2	314.1
Cement	280	360	450
Silica Fume	1	40	90
Water	180	195	210
Superplasticizer	5.25	9.375	13.5

Output variables						
	Minimum	Average	Maximum			
Compressive strength	7.1	44.13	85.77			
Splitting Tensile Strength	0.7	2.874	4.7			
Modulus of Elasticity	6.1	27.38	47.5			

Fig. (2). Distribution of design components for the dataset used in this study.

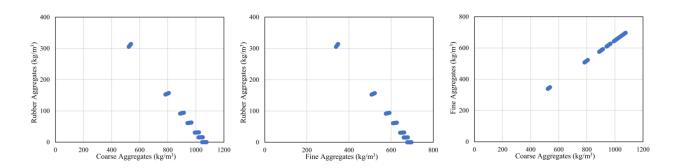


Fig. (3). Interaction between input variables.

2.2. Regression Analysis Methods

In statistical analysis, regression techniques are often applied to estimate the risk of a probable outcome [36]. Overfitting occurs when typical regression approaches are utilized for a set of candidate variables to construct a model, generating an overestimation of the model's performance when using the included variables to describe observed variability [37]. The algorithm tends to underperform when it comes to predicting high-risk events. These issues may be addressed using different (penalized or regularization) regression methods [38]. Multiple linear regression employs many explanatory variables to estimate the result of a response variable. Achen [39] discussed its mathematical algorithm, as shown in Eq. **1**.

$$Y = \beta X + \varepsilon \tag{1}$$

Where,

 $Y = [y_1, K, y_n]^T$ vector of the dependent variables;

$$X = \begin{bmatrix} x_{1,1} & L & x_{1,k} \\ M & O & M \\ x_{n,k} & L & x_{n,k} \end{bmatrix}$$
 matrix of the independent variables

for n measurements and k inputs;

 $\beta = [\beta_1, K, \beta_K]^T$ vector of model's coefficients to be predicted;

 $\varepsilon = [\varepsilon_1, K, \varepsilon_K]^T$ vector of random error;

Ridge regression is a procedure for predicting multivariable regression coefficients when strongly correlated observations are present. As a result, this method is more likely to estimate RBC characteristics from its components better than multivariable linear regression. by considering Eq. 1, the standard least-squares solution of the β coefficients is shown in

Eq. 2, in which $\hat{\beta}$ is the best linear unbiased estimate of β .

$$\hat{\boldsymbol{\beta}} = \left(\mathbf{X}^{\mathrm{T}} \mathbf{X} \right)^{-1} \mathbf{X}^{\mathrm{T}} \mathbf{Y}$$
(2)

On the other hand, Hoerl and Kennard [40] developed a ridge regression model to address the issue of multicollinearity by computing coefficients β using Eq. 3 for strongly correlated independent variables.

$$\hat{\boldsymbol{\beta}}^* = \left(\mathbf{X}^{\mathrm{T}} \mathbf{X} + \alpha \mathbf{I}_{\mathrm{p}} \right)^{-1} \mathbf{X}^{\mathrm{T}} \mathbf{Y}$$
(3)

 $\hat{\beta}^{*} \text{ expresses the ridge estimator, } \alpha > 0 \text{ is the complexity} \\ \text{parameter that regulates shrinkage and ensures} \\ \text{E}\left[\left(\hat{\beta}^{*} - \beta\right)^{\text{T}}\left(\hat{\beta}^{*} - \beta\right)\right] < \text{E}\left[\left(\hat{\beta} - \beta\right)^{\text{T}}\left(\hat{\beta} - \beta\right)\right] \text{ and } I_{\text{P}} \end{aligned}$

represents the identity matrix.

Besides, Ridge regression handles some of the drawbacks in traditional least-squares. It imposed a penalty on the size of the coefficients to reduce a penalized residual sum of squares, as given in Eq. 4. Hence, ridge regression employs the squared euclidean norm 1_2 regularization procedure to penalize the coefficient vector.

$$\min_{\beta} = \left\| \beta X - Y \right\|_{2}^{2} + \alpha \left\| \beta \right\|_{2}^{2}$$
(4)

Lasso regression is a linear predictor of dispersed coefficients. According to its disposition to select solutions with fewer non-zero coefficients, it is helpful in some settings, effectively decreasing the number of characteristics on which the delivered result is reliant [41]. Mathematically, it composes of a linear algorithm with an added regularization term. The objective function to minimize is indicated in Eq. 5, where α is a constant value and $\|\beta\|_1$ denotes the absolute norm 1_1 of the coefficient vector.

$$\min_{\beta} = \frac{1}{2 n_{samples}} \left\| \beta X - Y \right\|_{2}^{2} + \alpha \left\| \beta \right\|_{1}$$
 (5)

ElasticNet regression is a linear method trained with both 1_1 and 1_2 norm regularization of the coefficients to enable learning a scattered algorithm in which few weights are non-zero such as Lasso, while keeping the Ridge's regularization features [42]. On the other hand, ElasticNet is beneficial when several properties are correlated. The objective function to minimize is determined in Eq. **6**, where ρ is a parameter inserted to control the convex combination of 1_1 and 1_2 .

$$\min_{\beta} = \frac{1}{2 n_{samples}} \left\| \beta X - Y \right\|_{2}^{2} + \alpha \rho \left\| \beta \right\|_{1} + \frac{\alpha (1 - \rho)}{2} \left\| \beta \right\|_{2}^{2} \quad (6)$$

Bayesian regression is a method used to develop linear regression models by utilizing Bayesian inference where the errors $\varepsilon_i : N(0; \Sigma_{\varepsilon})$ are independent and normally distributed. Additionally, it has a prior probability distribution of variables with the likelihood function given in Eq. 7 to find the posterior probability distribution.

$$P\left(\beta, \sum_{\varepsilon} | Y, X\right) \propto P\left(Y | X, \beta, \sum_{\varepsilon}\right) P\left(\beta, \sum_{\varepsilon}\right)$$
(7)

In Bayesian ridge regression (BR), on the other hand, the regression problem is modeled using a probability distribution to avoid multicollinearity (Zhang *et al.*, 2019). It is possible to write the objective function of this model, as shown in Eq. 8. The priors over parameter α and the precision λ are defined using gamma distributions and are predicted jointly with β in the model's fitting stage.

$$\min\left(\left\|\beta X - Y\right\|_{2}^{2} + \alpha \left\|\beta\right\|_{2}^{2}\right)$$
(8)

Stochastic gradient descent (SGD) is an easy and effective method for fitting linear regression models. It is currently considered a beneficial method for fitting models with many features. The loss gradient is predicted for each sample at once and then updated with a decreasing strength schedule. Within the prediction of this model, three types of regularizers can be adopted, including 1_1 , 1_2 , and ElasticNet. However, the SGD model in this study adopts the ElasticNet in the penalty function for estimating the mechanical properties of RBC.

Huber regression is a method of developing linear

regression that is sensitive to outliers by optimizing β and σ

values for the samples' squared loss when $\frac{|y - \beta X|}{\sigma} < \varepsilon$ and for their absolute loss when $\frac{|y - \beta X|}{\sigma} > \varepsilon$. This step ensures that the errors in the model are highly affected by the existing outliers. The objective function used for this type of model is defined in Eq. 9.

$$\min_{\beta,\sigma} = \sum_{i=1}^{n} \left(\sigma + H_{\varepsilon} + \left(\frac{\left| \beta X_{i} - Y_{i} \right|}{\sigma} \right) \sigma \right) + \alpha \left\| \beta \right\|_{2}^{2}$$
(9)

Where, H_{ϵ} is given by the following equation:

$$H_{\varepsilon}(z) = \begin{cases} z^{2}, & \text{if } |z| < \varepsilon \\ 2 \in |z| - \varepsilon^{2}, & \text{otherwise} \end{cases}$$
(10)

Quantile regression is a type of linear regression that predicts the medium quantiles of a given y conditional on X and uses the ordinary least squares to predict the conditional mean. Accordingly, its output is the q^{th} quantile for any value of q ranging between 0 and 1. The objective function used in this technique is defined in Eq. **11**.

$$\min_{\beta} = \frac{1}{n_{samples}} \sum_{i} P B_{q} (\beta X_{i} - Y_{i}) + \alpha \|\beta\|_{1}$$
(11)

Where, PB_q is the pinball (linear) loss given by the following mathematical expressions:

$$P B_{q}(t) = q \max(t, 0) + (1 - q) \max(-t, 0) = \begin{cases} qt, & t > 0 \\ 0, & t = 0 \\ (1 - q)t, & t < 0 \end{cases}$$

Indeed, the pinball loss herein is linear for residuals only, and thus, this technique is better for handling outliers than the squared error prediction of the mean.

2.3. Model Development and Hyperparameters Tuning

The chosen hyperparameter values have a significant influence on regression analysis results. This article utilized a grid search procedure with k-fold cross-validation to improve the method hyperparameters during the training phase. Fig. (4) illustrates a proposed methodology for concocting regression models in which the dataset is divided into two groups: 70% training and 30% testing data. The appropriate parameter is selected using a cross-validation method with 10-folds repeats. The final tuned algorithm implementation is evaluated by comparing the outcomes of different scoring parameters on the test dataset after the hyperparameters of each technique have been decided.

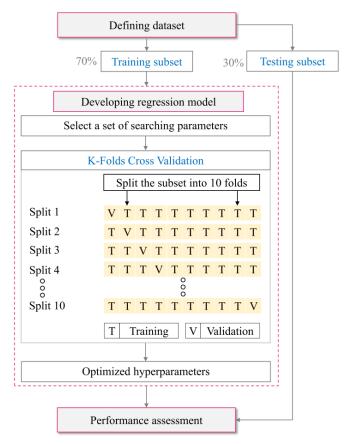


Fig. (4). Illustrative description for constructing machine learning model.

2.4. Models' Performance Evaluation

Statistical measures and visual representations are adopted to analyze regression techniques' performance. The goodnessof-fit was checked using the coefficient of determination, by using Eq. 13. The root mean square error (RMSE), by Eq. 14, and mean absolute error (MAE), by Eq. 15, were used for the error analysis.

$$\mathbf{R}^{2} = 1 - \frac{\sum_{i=1}^{n} (\mathbf{x}_{i} - \mathbf{y}_{i})^{2}}{\sum_{i=1}^{n} (\mathbf{x}_{i} - \overline{\mathbf{x}_{i}})^{2}}$$
(13)

R M S E =
$$\left[\frac{1}{n}\sum_{i=1}^{n} (x_i - y_i)^2\right]^{1/2}$$
 (14)

$$M A E = \frac{1}{n} \sum_{i=1}^{n} |y_i - \overline{y}_i|$$
 (15)

 x_i is the measured value, \overline{x}_i is the mean of the measured values, y_i is the predicted value, \overline{y}_i is the mean of the predicted values, and n is the number of observations.

3. RESULTS AND DISCUSSION

3.1. Compressive Strength

Indeed, the compressive strength of concrete is a critical parameter for designing structures [43, 44]. This section is intended to evaluate the applicability of the abovementioned eight different regression approaches in terms of suitability and accuracy in modeling RBC compressive strength. The estimation results for the training and testing datasets are similar across most models, as shown in Fig. (5). The residual plots of the prediction outcomes are depicted in Fig. (6), in which most regression models tend to provide similar findings with slight variations among them. Table 1 shows the model's performance, and it is clear that the MLR model had the highest coefficient of determination compared to other techniques for the training dataset while having a lesser one when it came to the testing dataset. Also, the Quantile and Huber methods produced the best MAE values in the training case, while the worst was for the testing scenario. This observation is attributed to overfitting issues in these models. In contrast, the ElasticNet and SGD models showed the lowest error values in training but had the highest ones in the testing case, which means that these models are the best regarding the overfitting issue. The RMSE of ElasticNet and SGD was 8.41% and 9.01% lower than the MLR on the testing dataset, but the MAE was reduced by 6.1% and 8.8%, respectively.

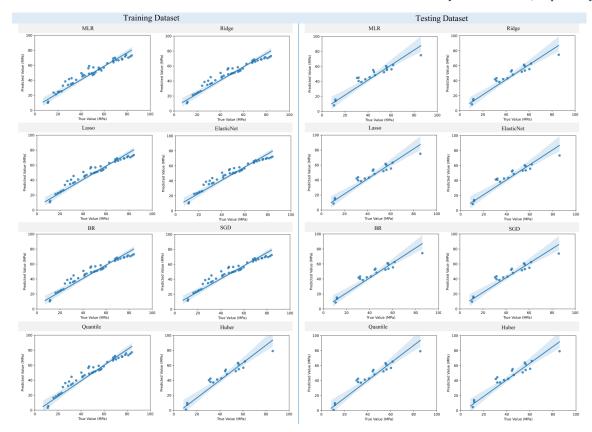


Fig. (5). Prediction of compressive strength of RBC using regression analysis techniques.

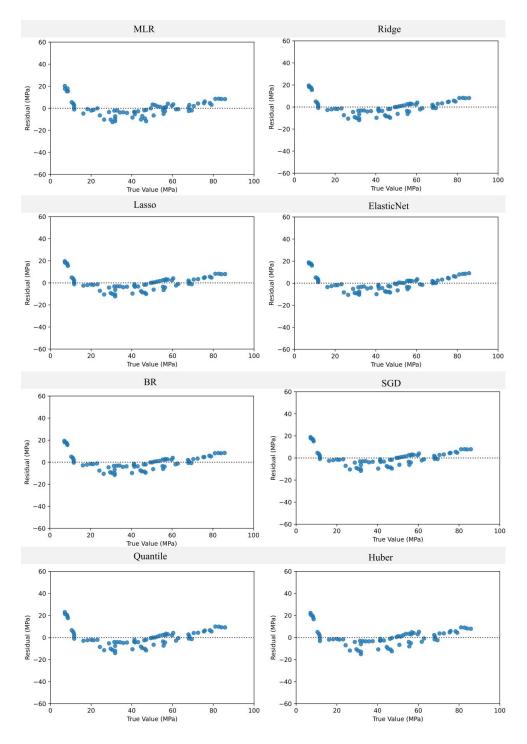


Fig. (6). Residual plots of the RBC's compressive strength estimation.

Table 1. Performance of the RBC's compressive strength prediction using the investigated regression analysis methods.

Madal	Training					Testing				
Model R ²		RMSE (MPa)	MAE (MPa)	Max Error (MPa)	R ²	RMSE (MPa)	MAE (MPa)	Max Error (MPa)		
MLR	0.90	6.99	5.60	16.93	0.86	7.73	6.25	14.76		
Ridge	0.90	7.11	5.71	16.14	0.88	7.16	5.96	13.45		
Lasso	0.90	7.11	5.68	16.33	0.88	7.18	6.02	13.44		
ElasticNet	0.90	7.17	5.90	15.23	0.88	7.08	5.70	13.44		

8 The Open Civil Engineering Journal, 2022, Volume 16

Madal	Madal				Testing				
Model R ²		RMSE (MPa)	MAE (MPa)	Max Error (MPa)	R ²	RMSE (MPa)	MAE (MPa)	Max Error (MPa)	
BR	0.90	7.12	5.74	15.94	0.88	7.13	5.90	13.45	
SGD	0.90	7.14	5.89	14.73	0.88	7.03	5.87	12.18	
Quantile	0.88	7.92	5.21	26.21	0.82	8.76	6.73	22.27	
Huber	0.89	7.59	5.26	23.37	0.83	8.29	6.54	19.22	

(Table 1) contd.....

3.2. Splitting Tensile Strength

The potential of regularized regression techniques will be compared in this section to predict the splitting tensile strength of RBC. Fig. (7) highlights the analysis results, and Fig. (8) depicts the residual plots of the outputs. Similar to the preceding part, Figs. (7 and 8) demonstrate a moderate shift in the results of the estimating model. The coefficients of determination listed in Table 2 for the training and testing datasets are significantly high regardless of the used regression model. The errors analysis of the algorithms has shown that the SGD generated the lowest values with an 8.7%, 20%, and 2.5% reduction in the RMSE, MAE, and Max error, respectively, compared to the MLR. In contrast, the outcomes of the Ridge, Lasso, and ElasticNet were identical, and the Quantile and Huber methods had the worst capabilities for both the training and testing cases. Thus, it can be seen that the SGD is the best predictor for the splitting tensile strength of RBC.

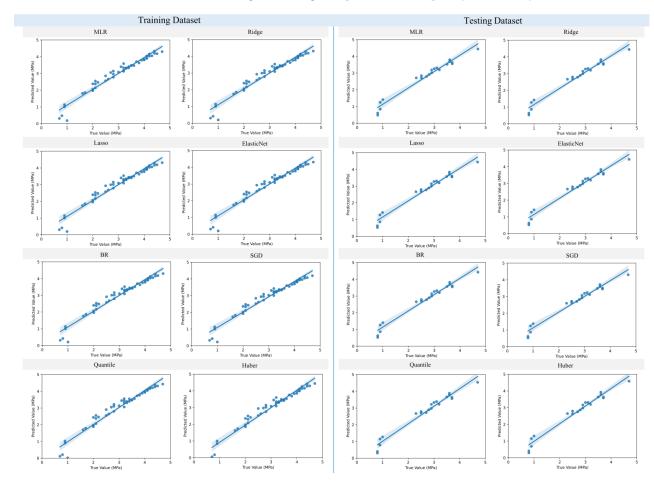


Fig. (7). Prediction of splitting tensile strength of RBC using regression analysis techniques.

Table 2. Performance of the RBC's splitting tensile strength prediction using the investigated regression analysis methods.

Model	Training					Testing			
Widdei	R2	RMSE (MPa)	MAE (MPa)	Max Error (MPa)	R2	RMSE (MPa)	MAE (MPa)	Max Error (MPa)	
MLR	0.95	0.24	0.18	0.82	0.96	0.23	0.20	0.41	
Ridge	0.95	0.24	0.19	0.80	0.96	0.22	0.19	0.42	
Lasso	0.95	0.24	0.19	0.80	0.96	0.22	0.19	0.42	

Comparative Assessment of Regularized Regression Techniques

M. J.I			Trai	ning			Test	ting
Model F	R2	RMSE (MPa)	MAE (MPa)	Max Error (MPa)	R2	RMSE (MPa)	MAE (MPa)	Max Error (MPa)
ElasticNet	0.95	0.24	0.19	0.80	0.96	0.22	0.19	0.42
BR	0.95	0.24	0.19	0.79	0.96	0.22	0.19	0.40
SGD	0.94	0.26	0.21	0.77	0.97	0.21	0.16	0.40
Quantile	0.94	0.26	0.17	0.98	0.95	0.25	0.22	0.49
Huber	0.94	0.26	0.17	1.06	0.95	0.24	0.21	0.50

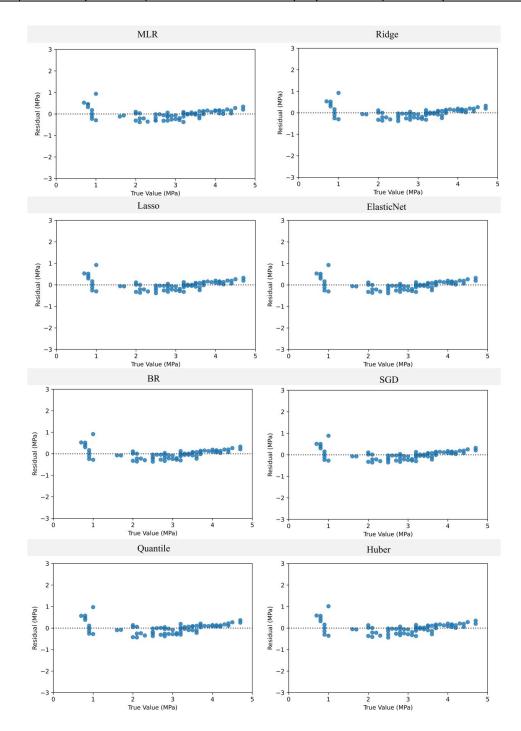


Fig. (8). Residual plots of the RBC's splitting tensile strength prediction.

3.3. Modulus of Elasticity

Figs. (9 and 10) show the outcomes of the prediction methods for the modulus of elasticity of RBC mixtures and the models' residual diagrams, respectively. Indeed, the findings show that most models have a comparable performance, which is in line with the observations of the earlier part. Moreover, the fitting rates of the investigated models and their error analyses are indicated in Table 3. Unlike the splitting tensile strength, it can be seen that the maximum coefficient of determination for the testing dataset was 0.9, while the lowest

was 0.77, and was measured in the Quantile model. Additionally, it was shown that the best results were obtained using the SGD model, in which its RMSE and MAE were decreased by 9.4% and 7.4%, respectively, compared to the MLR model. In contrast, the performances of the Ridge, Lasso, and ElasticNet were almost identical, and the Quantile had minor outcomes in the training and testing cases. It means that the SGD model is a suitable approach for rapidly estimating the modulus of elasticity of RBC mixtures compared to other techniques.

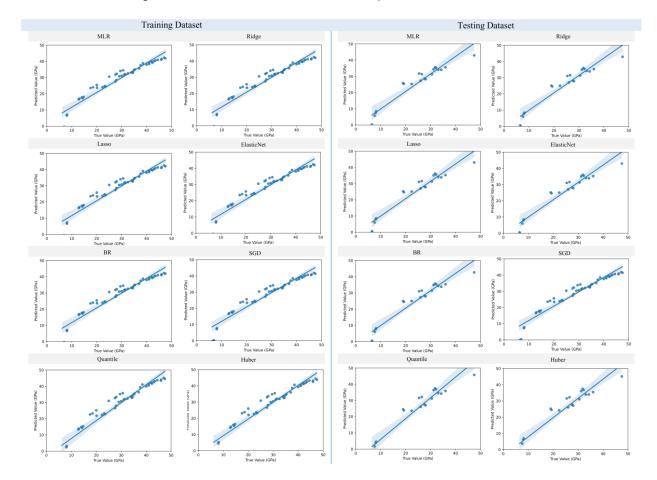


Fig. (9). Prediction of modulus of elasticity for RBC mixtures using regression analysis techniques.

Table 3. Performance of th	e RBC's modulus of elasti	icity prediction u	ising the investigate	d regression analysis methods.
Table 5. I ci for mance of th	c ICDC 5 mouting of clast	icity prediction a	ising the myestigate	a regression analysis methods.

Model			Tra	ining	Testing			
Niodel	R ²	RMSE (GPa)	MAE (GPa)	Max Error (GPa)	R ²	RMSE (GPa)	MAE (GPa)	Max Error (GPa)
MLR	0.92	3.49	2.84	7.77	0.88	3.84	2.98	7.14
Ridge	0.91	3.52	2.86	7.44	0.89	3.64	2.86	6.54
Lasso	0.92	3.52	2.85	7.54	0.89	3.67	2.88	6.54
ElasticNet	0.92	3.52	2.86	7.49	0.89	3.66	2.87	6.54
BR	0.91	3.53	2.88	7.28	0.89	3.61	2.85	6.53
SGD	0.91	3.55	2.92	6.70	0.90	3.49	2.76	6.12
Quantile	0.87	4.28	2.54	13.99	0.77	5.30	3.95	12.81
Huber	0.90	3.85	2.62	11.58	0.83	4.59	3.48	10.21

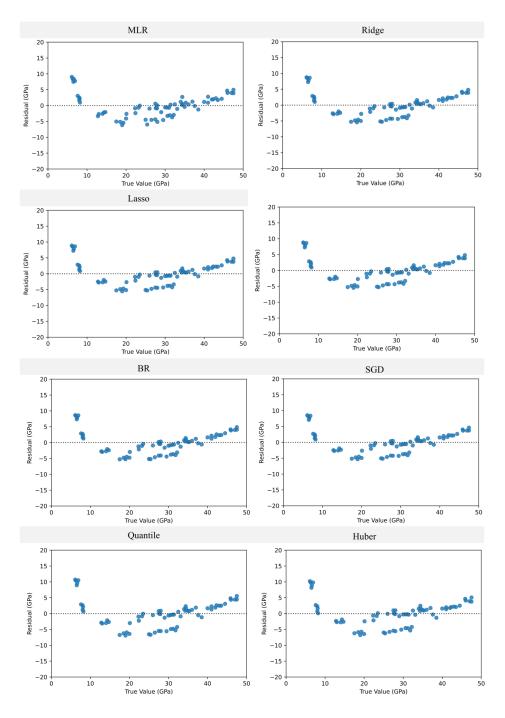


Fig. (10). Residual plots of RBC's modulus of elasticity estimation.

3.4. Comparison of the Regression Analysis Methods

This section is intended to compare and benchmark the performance of the investigated regression models for both the training and testing datasets. The assessment results are shown in Fig. (11) for the compressive strength of RBC, in Fig. (12) for the splitting tensile strength, and in Fig. (13) for the modulus of elasticity of the concrete mixtures. Indeed, it can be seen that for the case of RBC's compressive strength, most models had lower coefficients of determination in the training dataset while achieving higher ones in the testing scenario.

This observation is also seen in the cases of the splitting tensile strength and modulus of elasticity of RBC, and can be attributed to the overfitting issues that the MLR model faces while the penalized techniques can control. In addition, the results show that the Ridge, Lasso, ElasticNet, BR, and SGD approaches yield better outcomes compared to the MLR method, with the SGD being the best among them. In contrast, the Quantile and Huber methods have significantly worse behavior than the MLR approach for all of the mechanical properties' estimation cases.

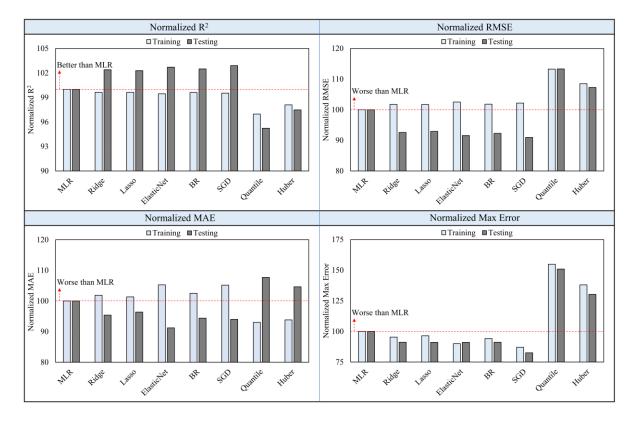


Fig. (11). Comparison between the regression models benchmarked to MLR results for the compressive strength estimation of RBC.

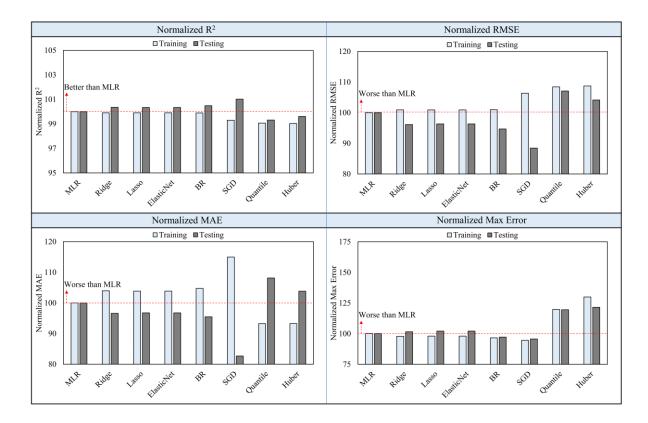


Fig. (12). Comparison between the regression models benchmarked to MLR results for the splitting tensile strength estimation of RBC.

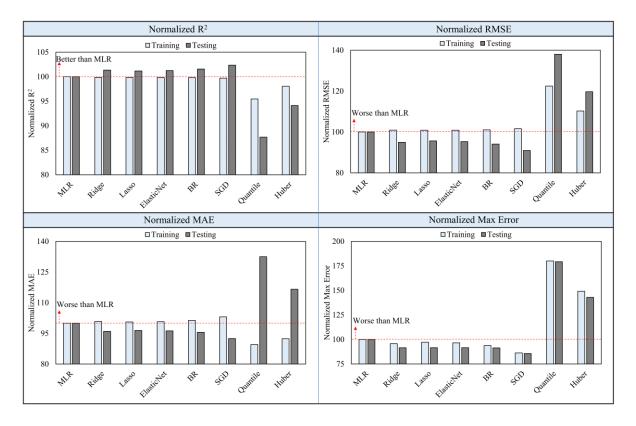


Fig. (13). Comparison between the regression models benchmarked to MLR results for the modulus of elasticity estimation of RBC.

CONCLUSION

This study focused on verifying the capability of various regression techniques to estimate the compressive and splitting tensile strengths and modulus of elasticity of RBC. The results have shown that the MLR model faces some overfitting issues compared to the regularized regression methods, in which the behavior of the MLR model was higher than other approaches in the training case while it was lower in the testing scenario. The investigation results revealed that the SGD is the optimum approach for estimating RBC above properties. Additionally, Ridge, Lasso, ElasticNet, and BR methods performed better than the MLR model, while Quantile and Huber possessed the worst abilities. Finally, it should be mentioned that while artificial intelligence-based technique provides superior accuracy in predicting concrete properties, it raises day-to-day computational problems for practicing engineers. Hence, further research into the capacities and performances of various regression methods in other potential applications is essential and required. Moreover, further investigations in this field are still needed to propose alternative solutions for managing rubber-based solid wastes in the construction industry.

LIST OF ABBREVIATIONS

- **RBC** = Rubberized Concrete
- MLR = Multiple Linear Regression

CONSENT FOR PUBLICATION

Not applicable.

AVAILABILITY OF DATA AND MATERIALS

The authors confirm that the data supporting the findings of this study are available within the article.

FUNDING

None.

CONFLICT OF INTEREST

The authors declare no conflict of interest, financial or otherwise.

ACKNOWLEDGEMENTS

Declared none.

REFERENCES

- A. Fazli, and D. Rodrigue, "Waste rubber recycling: A review on the evolution and properties of thermoplastic elastomers", *Materials* (*Basel*), vol. 13, no. 3, p. 782, 2020. [http://dx.doi.org/10.3390/ma13030782] [PMID: 32046356]
- [2] B. S. Thomas, and R. C. Gupta, A comprehensive review on the applications of waste tire rubber in cement concrete, 2016. [http://dx.doi.org/10.1016/j.rser.2015.10.092]
- [3] O. Onuaguluchi, and D.K. Panesar, "Hardened properties of concrete mixtures containing pre-coated crumb rubber and silica fume", *J. Clean. Prod.*, vol. 82, pp. 125-131, 2014. [http://dx.doi.org/10.1016/j.jclepro.2014.06.068]
- [4] W.H. Yung, L.C. Yung, and L.H. Hua, "A study of the durability properties of waste tire rubber applied to self-compacting concrete", *Constr. Build. Mater.*, vol. 41, pp. 665-672, 2013. [http://dx.doi.org/10.1016/j.conbuildmat.2012.11.019]
- [5] F. Pelisser, N. Zavarise, T.A. Longo, and A.M. Bernardin, "Concrete made with recycled tire rubber: Effect of alkaline activation and silica

fume addition", *J. Clean. Prod.*, vol. 19, no. 6-7, pp. 757-763, 2011. [http://dx.doi.org/10.1016/j.jclepro.2010.11.014]

- [6] F. Aslani, "Mechanical properties of waste tire rubber concrete", *Journal of Materials in Civil Engineering*, vol. 28, no. 3, p. 04015152, 2015.
 - [http://dx.doi.org/10.1061/(ASCE)MT.1943-5533.0001429]
- [7] R. Hassanli, O. Youssf, and J.E. Mills, "Experimental investigations of reinforced rubberized concrete structural members", *J. Build. Eng.*, vol. 10, pp. 149-165, 2017.
 [http://dx.doi.org/10.1016/j.jobe.2017.03.006]
- [8] WBCSD, End-of-Life Tires: A Framework for Effective Management Systems., World Business Council for Sustainable Development, 2010.
- [9] J. Adamczyk, M. Gulba, M Sąsiadek, M Śliwa, and M. Ociepa, "Rubber waste management", Zeszyty Naukowe. Organizacja i Zarządzanie/Politechnika Śląska, 2019.
- [10] K.B. Najim, and M.R. Hall, "A review of the fresh/hardened properties and applications for plain- (PRC) and self-compacting rubberised concrete (SCRC)", *Constr. Build. Mater.*, vol. 24, no. 11, pp. 2043-2051, 2010.
 - [http://dx.doi.org/10.1016/j.conbuildmat.2010.04.056]
- [11] D. Li, J.E. Mills, T. Benn, X. Ma, R. Gravina, and Y. Zhuge, "Review of the performance of high-strength rubberized concrete and its potential structural applications", *Adv. Civ. Eng. Mater.*, vol. 5, no. 1, p. 20150026, 2016.

[http://dx.doi.org/10.1520/ACEM20150026]

- [12] I. Alam, A. Mahmood, and N. Khattak, "Use of Rubber as Aggregate in Concrete: A Review", *International Journal of Advanced Structures* and Geotechnical Engineering, vol. 4, no. 2, pp. 2319-5347, 2015.
- [13] J. Xue, and M. Shinozuka, "Rubberized concrete: A green structural material with enhanced energy-dissipation capability", *Constr. Build. Mater.*, vol. 42, pp. 196-204, 2013. [http://dx.doi.org/10.1016/j.conbuildmat.2013.01.005]
- [14] S. Gintautas, S. Gintautas, and M. Kestutis, "Damping properties of concrete with rubber waste additives", *Medziagotyra*, vol. 15, no. 3, pp. 266-272, 2009.
- [15] A. Habib, U. Yildirim, and O. Eren, "Properties of high-strength concrete containing well graded rubber particles", *IOP Conf. Series Mater. Sci. Eng.*, vol. 800, no. 1, p. 012018, 2020. [http://dx.doi.org/10.1088/1757-899X/800/1/012018]
- [16] N.N. Eldin, and A.B. Senouci, "Engineering properties of rubberized concrete", *Can. J. Civ. Eng.*, vol. 19, no. 5, pp. 912-923, 1992. [http://dx.doi.org/10.1139/192-103]
- [17] N.I. Fattuhi, and L.A. Clark, "Cement-based materials containing shredded scrap truck tyre rubber", *Constr. Build. Mater.*, vol. 10, no. 4, pp. 229-236, 1996. [http://dx.doi.org/10.1016/0950-0618(96)00004-9]
- [18] Z.K. Khatib, and F.M. Bayomy, "Rubberized Portland Cement Concrete", J. Mater. Civ. Eng., vol. 11, no. 3, pp. 206-213, 1999. [http://dx.doi.org/10.1061/(ASCE)0899-1561(1999)11:3(206)]
- [19] A. Habib, U. Yildirim, and O. Eren, "Mechanical and dynamic properties of high strength concrete with well graded coarse and fine tire rubber", *Constr. Build. Mater.*, vol. 246, p. 118502, 2020. [http://dx.doi.org/10.1016/j.conbuildmat.2020.118502]
- [20] L. Zheng, X.S. Huo, and Y. Yuan, "Strength, Modulus of Elasticity, and Brittleness Index of Rubberized Concrete", J. Mater. Civ. Eng., vol. 20, no. 11, pp. 692-699, 2008.
- [http://dx.doi.org/10.1061/(ASCE)0899-1561(2008)20:11(692)]
 [21] E. Güneyisi, M. Gesoğlu, and T. Özturan, "Properties of rubberized concretes containing silica fume", *Cement Concr. Res.*, vol. 34, no. 12, pp. 2309-2317, 2004.

[http://dx.doi.org/10.1016/j.cemconres.2004.04.005]

- [22] E. Ganjian, M. Khorami, and A.A. Maghsoudi, "Scrap-tyre-rubber replacement for aggregate and filler in concrete", *Constr. Build. Mater.*, vol. 23, no. 5, pp. 1828-1836, 2009. [http://dx.doi.org/10.1016/j.conbuildmat.2008.09.020]
- [23] K. Bisht, and P.V. Ramana, "Evaluation of mechanical and durability properties of crumb rubber concrete", *Constr. Build. Mater.*, vol. 155, pp. 811-817, 2017.

[http://dx.doi.org/10.1016/j.conbuildmat.2017.08.131]

[24] A. Habib, and U. Yildirim, "Prediction of the dynamic properties in rubberized concrete", *Comput. Concr.*, vol. 27, no. 3, pp. 185-197, 2021.

[http://dx.doi.org/10.1007/s13369-020-05191-1]

[25] İ.B. Topçu, and M. Sarıdemir, "Prediction of rubberized concrete properties using artificial neural network and fuzzy logic", *Constr. Build. Mater.*, vol. 22, no. 4, pp. 532-540, 2008. [http://dx.doi.org/10.1016/j.conbuildmat.2006.11.007]

- [26] R. Bachir, A.M. Sidi Mohammed, and T. Habib, "Using artificial neural networks approach to estimate compressive strength for rubberized concrete", *Period. Polytech. Civ. Eng.*, vol. 62, no. 4, pp. 858-865, 2018.
 - [http://dx.doi.org/10.3311/PPci.11928]
- [27] M. Jalal, N. Nassir, H. Jalal, and P. Arabali, "RETRACTED: On the strength and pulse velocity of rubberized concrete containing silica fume and zeolite: Prediction using multivariable regression models", *Constr. Build. Mater.*, vol. 223, pp. 530-543, 2019. [http://dx.doi.org/10.1016/j.conbuildmat.2019.06.233]
- [28] M. Jalal, H. Jalal, Z. Grasley, J.W. Bullard, and H. Jalal, "RETRACTED: Behavior assessment, regression analysis and support vector machine (SVM) modeling of waste tire rubberized concrete", *J. Clean. Prod.*, vol. 273, no. 122960, p. 122960, 2020. [http://dx.doi.org/10.1016/j.jclepro.2020.122960]
- [29] M.Y. Cheng, and M.T. Cao, "Estimating strength of rubberized concrete using evolutionary multivariate adaptive regression splines", *J. Civ. Eng. Manag.*, vol. 22, no. 5, pp. 711-720, 2016. [http://dx.doi.org/10.3846/13923730.2014.897989]
- [30] D. J. Olive, Multiple linear and 1D regression, 2010.
- [31] D. Flores-Medina, N. Flores Medina, and F. Hernández-Olivares, "Static mechanical properties of waste rests of recycled rubber and high quality recycled rubber from crumbed tyres used as aggregate in dry consistency concretes", *Mater. Struct.*, vol. 47, no. 7, pp. 1185-1193, 2014. [http://dx.doi.org/10.1617/s11527-013-0121-6]
- [32] M. Gesoğlu, E. Güneyisi, G. Khoshnaw, and S. İpek, "Investigating properties of pervious concretes containing waste tire rubbers", *Constr. Build. Mater.*, vol. 63, pp. 206-213, 2014.

[http://dx.doi.org/10.1016/j.conbuildmat.2014.04.046]

- [33] X. Li, T.C. Ling, and K. Hung Mo, "Functions and impacts of plastic/rubber wastes as eco-friendly aggregate in concrete – A review", *Constr. Build. Mater.*, vol. 240, p. 117869, 2020. [http://dx.doi.org/10.1016/j.conbuildmat.2019.117869]
- [34] H. Liu, X. Wang, Y. Jiao, and T. Sha, "Experimental Investigation of the Mechanical and Durability Properties of Crumb Rubber Concrete", *Materials (Basel)*, vol. 9, no. 3, p. 172, 2016. [http://dx.doi.org/10.3390/ma9030172] [PMID: 28773298]
- [35] A. Siddika, M.A.A. Mamun, R. Alyousef, Y.H.M. Amran, F. Aslani, and H. Alabduljabbar, "Properties and utilizations of waste tire rubber in concrete: A review", *Constr. Build. Mater.*, vol. 224, pp. 711-731, 2019.

[http://dx.doi.org/10.1016/j.conbuildmat.2019.07.108]

- [36] M. Salter-Townshend, A. White, I. Gollini, and T.B. Murphy, "Review of statistical network analysis: models, algorithms, and software", *Stat. Anal. Data Min.*, vol. 5, no. 4, pp. 243-264, 2012. [http://dx.doi.org/10.1002/sam.11146]
- [37] J. Mata, "Interpretation of concrete dam behaviour with artificial neural network and multiple linear regression models", *Eng. Struct.*, vol. 33, no. 3, pp. 903-910, 2011.
 [http://dx.doi.org/10.1016/j.engstruct.2010.12.011]
- [38] D.I. Warton, "Penalized normal likelihood and ridge regularization of correlation and covariance matrices", *J. Am. Stat. Assoc.*, vol. 103, no. 481, pp. 340-349, 2008.

[http://dx.doi.org/10.1198/016214508000000021]

- [39] C.H. Achen, "Interpreting and using regression", *Sage*, vol. 29, 1982.
- [40] A.E. Hoerl, and R.W. Kennard, "Ridge regression: Biased estimation for nonorthogonal problems", *Technometrics*, vol. 42, no. 1, pp. 80-86, 2000.
 [http://dx.doi.org/10.1080/00401706.2000.10485983]

[41] T.T. Wu, and K. Lange, "Coordinate descent algorithms for lasso penalized regression", *Ann. Appl. Stat.*, vol. 2, no. 1, pp. 224-244, 2008

[http://dx.doi.org/10.1214/07-AOAS147]

[42] H. Zou, and T. Hastie, "Regularization and variable selection via the elastic net", J. R. Stat. Soc. Series B Stat. Methodol., vol. 67, no. 2, pp. 301-320, 2005.

[http://dx.doi.org/10.1111/j.1467-9868.2005.00503.x]

- [43] A.B. Malkawi, M. Habib, Y. Alzubi, and J. Aladwan, "Engineering Properties Of Lightweight Geopolymer Concrete Using Palm Oil Clinker Aggregate", *Int. J. GEOMATE*, vol. 18, no. 65, 2020. [http://dx.doi.org/10.21660/2020.65.89948]
- [44] A.B. Malkawi, M. Habib, J. Aladwan, and Y. Alzubi, "Engineering properties of fibre reinforced lightweight geopolymer concrete using palm oil biowastes", *Aust. J. Civ. Eng.*, vol. 18, no. 1, pp. 82-92, 2020. [http://dx.doi.org/10.1080/14488353.2020.1721954]

© 2022 Yasin et al.

This is an open access article distributed under the terms of the Creative Commons Attribution 4.0 International Public License (CC-BY 4.0), a copy of which is available at: https://creativecommons.org/licenses/by/4.0/legalcode. This license permits unrestricted use, distribution, and reproduction in any medium, provided the original author and source are credited.